


## 2016 U.S. Candidate Examination Handbook



## **CPHQ Examination**

Program Administered by the Healthcare Quality Certification Commission of the National Association for Healthcare Quality





© January 2016 by the Healthcare Quality Certification Commission

## TABLE OF CONTENTS

Affiliation
Accreditation
Statement of Nondiscrimination
Program Overview
Introduction to the CPHQ Program
Examination Services
Objectives of Certification
Definition of the Quality Professional
CPHQ Statistics
Certification
Recertification
Eligibility Requirements
About the Examination
The CPHQ Examination
Examination Administration
Assessment Center Locations
Holidays
Special Arrangements for Candidates with Disabilities
Applying for and Scheduling an Examination
Rescheduling an Examination
Canceling an Examination
No Refunds
Inclement Weather, Power Failure, or Emergency12
Rules for Computerized Testing
Taking the Examination
Identification
Assessment Center Security
Personal Belongings
Examination Restrictions
Misconduct
Candidate Responsibility
Copyrighted Examination Questions

Practice Examination
Timed Examination
Candidate Comments
Following the Examination
General Information
Fees
Scores Canceled by HQCC or AMP
Disciplinary Policy
Pass or Fail Score Determination
If You Pass the Examination
If You Fail the Examination
Duplicate Score Report
Verification of Scores
Preparation for the CPHQ Certification Examination
CPHQ Examination Content Outline
CPHQ Examination Specifications
Request for Special Examination Accommodations
Documentation of Disability-Related Needs
Request for Duplicate CPHQ Examination Score Report
Request to Change Mailing or E-Mail Address

It is the candidate's responsibility to read and understand the contents of this handbook before applying for the examination.

This handbook contains current information about the Certified Professional in Healthcare Quality® (CPHQ) certification examination developed by the Healthcare Quality Certification Commission (HQCC). It is essential that you keep it readily available for reference until you are notified of your performance on the examination. All previous versions of this handbook are null and void.

For address changes, requests for a current candidate handbook, and information about the development and administration of the CPHQ examination, certification program, and recertification, direct correspondence to

#### Certification/Recertification

HQCC Headquarters 8735 W. Higgins Road Suite 300 Chicago, IL 60631

For general inquiries and questions about the exam or recertification, contact HQCC at 800.966.9392 Fax 847.375.6320 E-mail: info@cphq.org www.cphq.org

Candidates can register for the examination online at www.cphq.org.

### Affiliation

HQCC, previously known as the Healthcare Quality Certification Board (HQCB), is the certifying arm of the notfor-profit National Association for Healthcare Quality (NAHQ), which was formed in 1976 to advance the profession of healthcare quality through the development of a certification program. HQCC establishes policies, procedures, and standards for certification and recertification in the field of healthcare quality. The granting of CPHQ status by HQCC recognizes professional and academic achievement through the individual's participation in this voluntary certification program.

### Accreditation

The CPHQ certification program is fully accredited by the National Commission for Certifying Agencies (NCCA), the accrediting arm of the Institute for Credentialing Excellence (ICE), Washington, DC.

# Statement of Nondiscrimination

The certification examination is offered to all eligible candidates, regardless of age, gender, race, religion, national origin, marital status, or disability. Neither NAHQ nor Applied Measurement Professionals, Inc. (AMP), a PSI business, the examination service provider, discriminates on the basis of age, gender, race, religion, national origin, marital status, gender identity, sexual orientation, or disability.

## PROGRAM OVERVIEW

## Introduction to the CPHQ Program

The purpose of certification in the healthcare quality field is to promote excellence and professionalism. The program certifies individuals who demonstrate their knowledge and expertise in this field by passing a written examination. The CPHQ designation provides the healthcare employer and the public with the assurance that certified individuals possess the necessary skills, knowledge, and experience in healthcare quality to perform competently.

The high standards of the certification program are ensured by the close working relationships among NAHQ, HQCC, healthcare quality professionals, and testing experts. HQCC adheres to NCCA standards in the development and implementation of its certification program.

The certification program is not designed to determine who is qualified or who shall engage in healthcare quality activities. The goal is to promote excellence and professionalism by documenting individual performance as measured against a predetermined level of knowledge about quality. A cooperative effort by HQCC, AMP, and practicing healthcare quality professionals has resulted in the definition of tasks significant to the practice of quality. These competencies are included in the certification examination. The examination materials are developed by practicing healthcare quality professionals and HQCC.

## **Examination Services**

NAHQ contracts with AMP (Applied Measurement Professionals) to provide examination services. AMP carefully adheres to industry standards for development of practice-related, criterion-referenced examinations to assess competency and is responsible for administering the certification exam and scoring and reporting examination results. Questions related to the examination should be referred to

#### AMP/CPHQ Exam Services

18000 W. 105th Street Olathe, KS 66061-7543, USA 913.895.4600 Fax: 913.895.4650 E-mail: info@goAMP.com www.goAMP.com

## **Objectives of Certification**

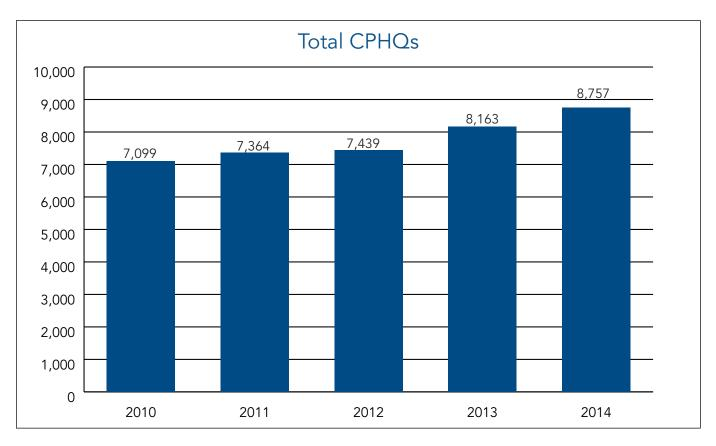
The objectives of the certification program for quality professionals are to

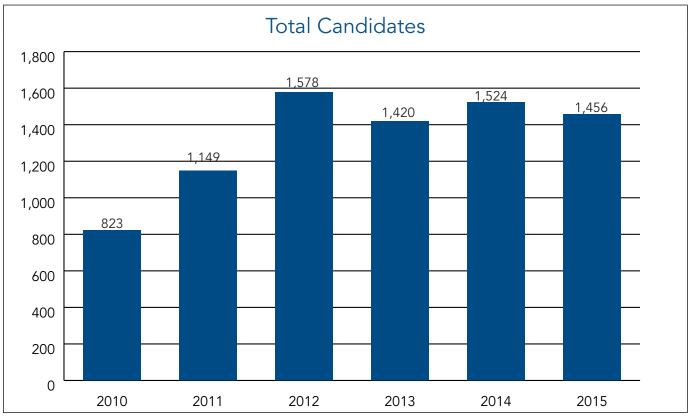
- 1. promote professional standards and improve the practice of quality
- give special recognition to those professionals who demonstrate an acquired body of knowledge and expertise in the field through successful completion of the examination process
- identify acceptable knowledge of the principles and practice of healthcare quality for employers, the public, and members of allied professions
- 4. foster continuing competence and maintain the professional standard in healthcare quality through the recertification program.

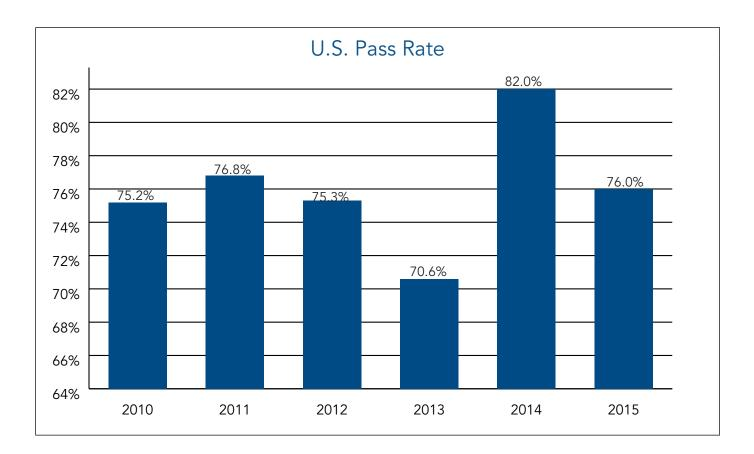
## Definition of the Quality Professional

The practice of quality occurs in all healthcare settings, is performed by professionals with diverse clinical and nonclinical educational and experience backgrounds, and involves the knowledge, skills, and abilities needed to perform the tasks significant to practice in the CPHQ examination content outline. (Refer to the Examination Content Outline on page 22.)

## **CPHQ** Statistics







### A Certified Professional in Healthcare Quality<sup>®</sup> (CPHQ) is

an individual who has passed the accreditation examination, demonstrating competent knowledge, skill, and understanding of program development and management, quality improvement concepts, coordination of survey processes, communication and education techniques, and departmental management.

HQCC's goal is to produce examinations that test generic concepts that can be applied to any healthcare setting. Candidates who pass the CPHQ examination must also understand how all of these important elements of quality and case/care/disease/utilization/risk management, as well as data and general management skills, integrate to produce an effective and efficient system to monitor and improve care.

## Certification

To become certified, each quality professional must pass the CPHQ examination. The examination is available in computer-based format at assessment centers in the United States and multiple international locations. Certified professionals are entitled to use the designation "CPHQ" after their names. Certification in quality is effective on the date you pass the examination. The credential is valid from the time you receive your certificate through a 2-year period, which begins on January 1 of the year following the date you pass the examination. Candidates who do not achieve a passing score or whose cycle of eligibility has expired must submit a new application.

Certificants will receive a frameable certificate, identification card, CPHQ pin, and recertification information by mail approximately 6–8 weeks after completing the examination. If you do not receive your certificate, contact info@cphq. org within 6 months of passing the exam. After 6 months, a replacement certificate will be issued for \$25.

## Recertification

Following successful completion of the certification examination, the CPHQ is required to maintain certification by fulfilling continuing education (CE) requirements, which are reviewed and established annually by HQCC. The current requirements include obtaining and maintaining documentation of 30 CE hours over the 2-year recertification cycle—beginning January 1 of the year following the date you passed the exam—and payment of a recertification fee. All CE must relate to areas covered in the most current examination content outline. Current employment in the quality field is not required to maintain active CPHQ status. The process for obtaining recertification is described on the website at www.cphq.org.

## **Eligibility Requirements**

All candidates have complete access to the examination process. Those who aspire to excel and demonstrate their competency in the field of healthcare quality have a chance to do so and achieve certification.

After years of extensive experience in testing research and development, and after observing the extraordinarily diverse backgrounds of exceptional candidates who have been successful on the examination and as CPHQs, the commission is confident that the carefully crafted CPHQ examination will differentiate between candidates who are able to demonstrate competence and those who are not. It is with this confidence that HQCC celebrates the elimination of barriers such as minimum education and experience requirements that are not objectively linked to success on the examination and effectiveness as a healthcare quality professional.

Candidates must take time to assess and judge their own readiness to apply to take the CPHQ examination, particularly if they have not worked in the field for at least 2 years. A careful review of all available information about the tasks covered in the CPHQ examination content outline, sample examination questions, reference list, and any other available data is essential before making the decision to apply for the examination. The examination committee develops and writes the examination to test the knowledge, skills, and abilities of effective quality professionals who have been performing a majority of the tasks on the examination outline for at least 2 years. The examination does not test at the entry level and is not appropriate for entry-level candidates. If the candidate is new to healthcare quality, has worked in the field less than 2 years, or his or her experience as a quality manager was not specifically related to healthcare, HQCC cautions that the candidate may not be ready to attempt the examination. Refer to the content outline later in this handbook for detailed content information and other tools to assess readiness.

## About the Examination

The CPHQ examination is the only fully accredited, standardized measurement of the knowledge, skills, and abilities expected of competent healthcare quality professionals. The examination is available in a computerized format on a daily basis at AMP assessment centers.

The certification examination is an objective, multiple-choice examination consisting of 140 questions. Of these questions, 125 are used in computing the score, as discussed later in this handbook. The following percentage guidelines are used in selecting the three types of questions that appear on each examination: 26% recall, 57% application, and 17% analysis. Recall questions test the candidate's knowledge of specific facts and concepts. Application questions require the candidate to interpret or apply information to a situation. Analysis questions test the candidate's ability to evaluate, problem solve, or integrate a variety of information and judgment into a meaningful whole.

### Pretest Questions on the Examination

In addition to the 125 scored questions, CPHQ examinations also include an additional 15 pretest questions. You will be asked to answer these questions; however, they will not be included in the scored examination result. Pretest questions will be disbursed within the examination, and you will not be able to determine which of the questions are being pretested and which will be included in your score. This is necessary to ensure that candidates answer pretest questions in the same manner as they do scored questions. This allows the question to be validated as accurate and appropriate before it is included as a measure of candidate competency.

The examination content is based upon a practice analysis conducted every 3 years to ensure the content is current, practice-related, and representative of the responsibilities of healthcare quality professionals. Participants in the practice analysis survey must have completed a minimum of 1 year working in healthcare quality, case/care/disease/utilization/ risk management for their responses to be included in the research.

## THE CPHQ EXAMINATION

## Examination Administration

Examinations are delivered by computer at more than 170 AMP assessment centers located throughout the United States. The examination is administered by appointment only Monday through Friday at 9 am and 1:30 pm. Evening and Saturday appointments may be scheduled based on availability. Available dates will be indicated when scheduling your examination. Candidates are scheduled on a first-come, first-served basis.

## Assessment Center Locations

AMP assessment centers have been selected as CPHQ testing sites to provide accessibility to the most candidates in all states and major metropolitan areas. A current listing of AMP assessment centers, including addresses and driving directions, may be viewed at www.cphq.org. Specific address information will be provided when you schedule an examination appointment.

## Holidays

Examinations will not be offered on the following U.S. holidays: New Year's Day Martin Luther King Day Presidents' Day Good Friday Memorial Day Independence Day Labor Day Columbus Day Veterans' Day Thanksgiving Day (and the following Friday) Christmas Eve Christmas Day New Year's Eve

## Special Arrangements for Candidates with Disabilities

AMP complies with the Americans with Disabilities Act and strives to ensure that no individual with a disability as defined by the ADA as a person who has a physical or mental impairment that substantially limits one or more major life activities, a person who has a history or record of such an impairment, or a person who is perceived by others as having such an impairment—is deprived of the opportunity to take the examination solely by reason of that disability. AMP will provide reasonable accommodations for candidates with disabilities. Candidates requesting special accommodations must call AMP at 888.519.9901 to schedule their examination.

 Wheelchair access is available at all established assessment centers. Candidates must advise AMP at the time of scheduling that wheelchair access is necessary.  Candidates with visual, sensory, physical, or learning disabilities that would prevent them from taking the examination under standard conditions may request special accommodations and arrangements and will be reviewed by AMP.

Verification of the disability and a statement of the specific type of assistance needed must be made in writing to AMP at least 45 calendar days prior to your desired examination date by completing the Request for Special Examination Accommodations and Documentation of Disability-Related Needs forms (p. 26). AMP will review the submitted forms and will contact you regarding the decision for accommodations.

## Telecommunication Devices for the Deaf

AMP is equipped with Telecommunication Devices for the Deaf (TDD) to assist deaf and hearing-impaired candidates. TDD calling is available 8:30 am–5 pm (CST), Monday–Friday at 913.895.4637. This TDD phone option is for individuals equipped with compatible TDD machinery.

# Applying for and Scheduling an Examination

- Online Application and Scheduling: You may complete the application process online by visiting www.cphq. org and selecting "U.S. CPHQ Exam." The instructions will guide you through the application process. After the application information and credit card payment (VISA, MasterCard, American Express, and Discover) have been submitted, you will receive an e-mail in approximately 10 business days from AMP with instructions on how to schedule your exam. Upon payment, you will have 90 days to schedule and sit for the exam.
  - OR

 Check: Complete the online application and mail your check for appropriate fees to HQCC/NAHQ. Please note that there is an additional \$25 fee for payment by check.

HQCC will process your check and within approximately 2 weeks you will receive a confirmation notice including a website address and toll-free telephone number to contact AMP to schedule an examination appointment. If eligibility cannot be confirmed, notification why the application is incomplete will be sent. If a confirmation of eligibility notice is not received within 4 weeks, contact AMP at 888.519.9901.

When you schedule your examination appointment, be prepared to confirm a location and preferred date and time for testing. You will be asked to provide your unique identification number. When you call or go online to schedule your examination appointment, you will be notified of the time to report to the assessment center and if an e-mail address is provided you will be sent an e-mail confirmation notice.

If special accommodations are being requested, complete the Request for Special Examination Accommodations form included in this handbook and submit it to AMP at least 45 days prior to the desired examination date.

## Rescheduling an Examination

You may reschedule your appointment ONCE at no charge within your eligibility window by calling AMP at 888.519.9901 at least 2 business days prior to your scheduled appointment. The following schedule applies.

If your examination is scheduled on	You must call AMP by 3 pm CT to reschedule the examination by the previous
Monday	Wednesday
Tuesday	Thursday
Wednesday	Friday
Thursday	Monday
Friday	Tuesday

## Canceling an Examination

You may cancel your appointment by contacting AMP at 888.519.9901 at least 3 business days prior to your scheduled appointment. The following schedule applies.

If your examination is scheduled on	You must call AMP by 3 pm CT to reschedule the examination by the previous
Monday	Tuesday
Tuesday	Wednesday
Wednesday	Thursday
Thursday	Friday
Friday	Monday

All fees are nonrefundable.

## Missed Appointments and Cancellations

You will forfeit your examination registration and all fees paid to take the examination under the following circumstances:

 You cancel your examination after confirmation of eligibility is received.

- You wish to reschedule an examination but fail to contact AMP at least 2 business days prior to the scheduled testing session.
- You wish to reschedule a second time.
- You appear more than 15 minutes late for an examination.
- You fail to report for an examination appointment.

A new, complete application and examination fee are required to reapply for examination.

## No Refunds

Fees are nonrefundable. Declined credit cards will be subject to a \$25 handling fee. A certified check or money order for the amount due, including the handling fee, must be sent to HQCC/NAHQ to cover declined credit card transactions.

## Inclement Weather, Power Failure, or Emergency

In the event of inclement weather or unforeseen emergencies on the day of an examination, AMP will determine whether circumstances warrant the cancellation, and subsequent rescheduling, of an examination. The examination will usually not be rescheduled if the assessment center personnel are able to open the assessment center.

Visit AMP's website at www.goAMP.com prior to the examination to determine if AMP has been advised that any assessment centers are closed. Every attempt is made to administer the examination as scheduled; however, should an examination be canceled at an assessment center, all scheduled candidates will receive notification following the examination regarding rescheduling or reapplication procedures.

If power to an assessment center is temporarily interrupted during an administration, your examination will be restarted. The responses provided up to the point of interruption will be intact, but for security reasons the questions will be scrambled.

## RULES FOR COMPUTERIZED TESTING

## Taking the Examination

Your examination will be given by computer at an AMP assessment center. You do not need any computer experience or typing skills to take your examination. On the day of your examination appointment, report to the assessment center no later than your scheduled testing time. Look for signs indicating AMP assessment center check-in. If you arrive more than 15 minutes after the scheduled testing time, you will not be admitted.

## Identification

To gain admission to the assessment center, you must present two forms of identification, one with a current photograph. Both forms of identification must be valid and include your current name and signature. You will also be required to sign a roster for verification of identity. You MUST bring one of the following:

- driver's license with photograph
- state identification card with photograph
- passport
- military identification card with photograph.

The second form of identification must display your name and signature for signature verification (e.g., credit card with signature, social security card with signature, employment or student ID card with signature). If your name on these documents is different than it appears on your identification, you must bring proof of your name change (e.g., marriage license, divorce decree, or court order).

## Assessment Center Security

AMP administration and security standards are designed to ensure all candidates are provided the same opportunity to demonstrate their abilities. The assessment center is continuously monitored by audio and video surveillance equipment for security purposes. The following security procedures apply during the examination:

- Examinations are proprietary. No cameras, notes, tape recorders, or cellular phones are allowed in the testing room. Possession of a cellular phone or other electronic devices is strictly prohibited and will result in dismissal from the examination.
- Calculators are not necessary as all calculations found on the examination can be performed without the aid of a calculator. However, if you wish to do so you are permitted to bring a personal calculator and use it during the examination. The only type of calculator permitted is a simple battery-powered pocket calculator that does not have an alphanumeric keypad, and does not have the capability to print or to store or retrieve data. You MUST present your calculator to the examination proctor for inspection PRIOR to the start of the examination. Using a calculator during the examination that has NOT been inspected may result in dismissal from the examination.
- No guests, visitors, or family members are allowed in the testing room or reception areas.

## Personal Belongings

No personal items, valuables, or weapons should be brought to the assessment center. Only wallets and keys are permitted. Coats must be left outside the testing room. You will be provided a soft locker to store your wallet and/or keys with you in the testing room. You will not have access to these items until after the examination is completed. Please note the following items will not be allowed in the testing room except securely locked in the soft locker:

- watches
- hats.

Once you have placed everything into the soft locker, you will

be asked to pull out your pockets to ensure they are empty. If all personal items will not fit in the soft locker you will not be able to test. The site will not store any personal belongings.

If any personal items are observed in the testing room after the examination is started, the administration will be forfeited.

### **Examination Restrictions**

- Pencils will be provided during check-in.
- You will be provided with one piece of scratch paper at a time to use during the examination, unless noted on the sign-in roster for a particular candidate. You must return the scratch paper to the supervisor at the completion of testing, or you will not receive your score report.
- No documents or notes of any kind may be removed from the assessment center.
- No questions concerning the content of the examination may be asked during the examination.
- Eating, drinking, or smoking will not be permitted in the assessment center.
- You may take a break whenever you wish, but you will not be allowed additional time to make up for time lost during breaks.

## Misconduct

If you engage in any of the following conduct during the examination you may be dismissed, your scores will not be reported, and examination fees will not be refunded. Examples of misconduct are when you

- create a disturbance, are abusive, or otherwise uncooperative
- display or use electronic communications equipment such as cellular phones
- talk or participate in conversation with other examination candidates
- give or receive help or are suspected of doing so
- leave the assessment center during the administration
- attempt to record examination questions or make notes
- attempt to take the examination for someone else
- are observed with personal belongings
- are observed with notes, books, or other aids without it being noted on the roster.

## Candidate Responsibility

As a CPHQ candidate, it is your responsibility and duty to report suspicious or inappropriate activity both inside and outside of the testing center. Suspicious activity includes, **but is not limited to**,

- the dissemination of exam questions or other copyrighted works either in the testing center, electronically, or through other channels (including the memorization and subsequent distribution of items)
- attempting to steal content from the testing center
- sharing information or answers to the exam at the testing site, electronically, or through other channels
- obtaining the questions in advance of the examination
- providing the questions to other candidates in advance of the examination
- taking, or trying to take, an exam for someone else
- allowing someone to take an exam on your behalf
- taking unauthorized notes or study aids into the examination
- using your cell phone or other devices to store or receive information and referring to this information during the examination
- conferring with candidates during the examination
- allowing another candidate to look at your exam
- attempting to cheat on the exam in any other way.

Alerting NAHQ and HQCC of this activity protects the integrity of the credential you have worked hard to achieve. Breaches of copyright and conduct impact the value that the CPHQ holds, and it is your responsibility to report such breaches to maintain the high standards of the credential. Exam content is the copyrighted work of NAHQ, and breach of copyright is illegal and punishable by law.

Report all incidents of breach of conduct to NAHQ 8735 W. Higgins Road, Suite 300 Chicago, IL 60631 info@cphq.org 800.966.9392

## Copyrighted Examination Questions


All examination questions are the copyrighted property of NAHQ. It is forbidden under federal copyright law to copy, reproduce, record, distribute, or display these examination questions by any means, in whole or in part. Doing so may subject the candidate to severe civil and criminal penalties.

## Practice Examination

Prior to attempting the timed examination, you will be given the opportunity to practice taking an examination on the computer. The time used for this practice examination is NOT counted as part of the examination time or score. When you are comfortable with the computer testing process, you may quit the practice session and begin the timed examination.

## Timed Examination

Following the practice examination, the actual examination will begin. Before beginning, instructions for taking the examination are provided on-screen.



The computer monitors the time spent on the examination. You will have 3 hours to complete the examination. The examination will terminate if testing exceeds the time allowed. Click on the "Time" box in the lower right portion of the screen or select the TIME key to monitor testing time. A digital clock indicates the time remaining to complete the examination. The time feature may be turned off during the examination. Only one examination question is presented at a time. The question number appears in the lower right portion of the screen. Choices of answers to the examination questions are identified as A, B, C, or D. You must indicate your choice by either typing in the letter in the response box in the lower left portion of the computer screen or clicking on the option using the mouse. To change an answer, enter a different option by pressing the A, B, C, or D key or by clicking on the option using the mouse. You may change your answer as many times as you wish during the examination, within the time limit.

To move to the next question, click on the forward arrow (>) in the lower right portion of the screen or select the NEXT key. This action will move you forward through the examination question by question. To review any question, click the backward arrow (<) or use the left arrow key to move backward through the examination.

An examination question may be left unanswered for return later in the examination session. Questions may also be bookmarked for later review by using the mouse and clicking in the blank square to the right of the "Time" box. Click on the hand icon or select the NEXT key to advance to the next unanswered or bookmarked question on the examination. To identify all unanswered and bookmarked questions, repeatedly click on the hand icon or press the NEXT key. When the examination is completed, the number of examination questions answered is reported. If not all questions have been answered and there is time remaining, return to the examination and answer those questions. Be sure to provide an answer for each examination question before ending the examination. There is no penalty for guessing.

## Candidate Comments

During the examination, comments may be provided for any question by clicking on the button displaying an exclamation point (!) to the left of the "Time" box. This opens a dialogue box where comments may be entered. Comments will be reviewed, but individual responses will not be provided.

## Following the Examination

After you finish the examination, you are asked to complete a short evaluation of your testing experience. Then, you are instructed to report to the examination proctor to receive your score report. Scores are reported in printed form only, in person or by U.S. mail. To ensure confidentiality, no candidate examination scores will be reported over the telephone, by electronic mail, or by facsimile. Neither HQCC nor the testing agency will release a copy of individual score reports to employers, schools, or other individuals or organizations without your written authorization.

The score report you receive as you leave the assessment center will include your photograph, taken prior to the start of the examination. This is an unofficial score report. You may not use the CPHQ credential until you receive your official documentation. The score report will reflect either "pass" or "fail," followed by a raw score indicating the number of questions you answered correctly. Additional detail is provided in the form of raw scores by each of the four major content categories. This information is provided as feedback to help you understand your performance within the major content categories. Your pass or fail status is determined by your overall raw score for the entire examination. Even though the examination consists of 140 questions, your score is based on 125 scored questions. Fifteen of the questions on the examination are "pretest" questions and are not included in the final score.

Failing candidates may reapply for subsequent examinations. Candidates may test one time per 90-day period and no more than three times in 1 year. If a candidate fails to pass the exam after three attempts in 1 year, he or she must wait 1 full calendar year to sit for the exam again.

## **GENERAL INFORMATION**

### Fees

Fees for the CPHQ examination are shown in the table that follows.

CPHQ Examination Fees			
All Examinations:	Online by credit card	lf payment is sent via mail or phone	
NAHQ Member Fee (in U.S. dollars)	\$399	\$424*	
Nonmember Fee (in U.S. dollars)	\$469	\$494*	
* Though candidates must apply for certification online, payment			

can be sent by mail with the completed printed application. An additional \$25 fee must be included if payment is submitted in any way other than online.

If you wish to join NAHQ, contact NAHQ at 800.966.9392 or visit www.nahq.org.

Exam fees may be paid by credit card, personal check, or money order for the total amount, payable to HQCC/NAHQ. Please write the name of the candidate taking the exam on the face of your check. An additional \$25 charge will be added for any returned checks or rejected credit cards to cover additional handling fees and service charges imposed by the bank or credit card company. Your canceled check or credit card receipt serves to document payment for the examination.

# Scores Canceled by HQCC or AMP

HQCC and AMP are responsible for the integrity of the scores they report. On occasion, occurrences such as computer malfunction or misconduct by a candidate may cause a score to be suspect. HQCC and AMP are committed to rectifying such discrepancies as expeditiously as possible. Examination results may be voided if, upon investigation, violation of regulations is discovered.

## **Disciplinary Policy**

The CPHQ certification program is a voluntary process, not required by law for employment in the field. Monitoring and evaluating actual job performance is beyond the scope of HQCC and NAHQ.

Applications may be refused, and candidates may be subject to sanctions up to and including temporary or permanent revocation of the CPHQ designation for the following reasons:

- attesting to false information on the application or on recertification documents or during the random audit procedure
- giving or receiving information to or from another candidate during the examination
- removing or attempting to remove examination materials or information from the testing site
- unauthorized possession or distribution of any official testing or examination materials
- representing oneself falsely as a designated CPHQ.

## Pass or Fail Score Determination

Neither HQCC nor AMP is able to release or discuss individual questions with candidates following the examination. To do so would require elimination of that question from the item bank of pretested questions and deplete the number of pretested questions required to develop future versions of the examination.

The methodology used to set the minimum passing score is the Angoff method, applied during the performance of a Passing Point Study by a panel of experts in the field. The experts evaluated each question on the examination to determine how many correct answers are necessary to demonstrate the knowledge and skills required to pass this examination portion. Your ability to pass the examination depends on the knowledge and skill you display, not on the performance of other candidates.

Passing scores may vary slightly for each version of the examination. To ensure fairness to all candidates, a process of statistical equating is used. This involves selecting an appropriate mix of individual questions for each version of the examination that meet the content distribution requirements of the examination content blueprint. Because each question has been pretested, a difficulty level can be assigned. The process then considers the difficulty level of each question selected for each version of the examination, attempting to match the difficulty level of each version as closely as possible. To ensure fairness, slight variations in difficulty level are addressed by adjusting the passing score up or down, depending on the overall difficulty level statistics for the group of scored questions that appear on a particular version of the examination.

## If You Pass the Examination

If you pass the CPHQ examination, you are entitled to use the designation Certified Professional in Healthcare Quality<sup>®</sup> and acronym "CPHQ" with your name on letterheads, business cards, and all forms of address. Certification is for individuals only. The CPHQ designation may not be used to imply that an organization, association, or private firm is certified.

HQCC will mail a congratulatory letter and information packet to each new CPHQ, which includes an identification card, certificate, and CPHQ pin. Your name, as stated on the application, will appear on the certificate. HQCC will attempt to mail the materials to the candidate's primary address on file. A second attempt will be made to a second address, such as a work address. The third and final attempt will be made through an overnight vendor and should be requested via the form at www.cphq.org (select Certificate Reprint for Type of Request when completing the form). You should expect to receive this packet approximately 1 month following the end of the month during which you took and passed the examination.

HQCC reserves the right to recognize publicly any candidate who has successfully completed a CPHQ certification examination, thereby earning the certification credential.

Replacement certificates can be requested by completing the online form www.cphq.org and paying the required \$25 fee. Replacement or extra CPHQ pins are available for \$25 and can be ordered at www.nahq.org.

### Continuing Education Credit

Some organizations accept successful completion of a certification examination for continuing education (CE) credit. Check with your licensure or registration board or association for acceptance and CE credits allowed.

Refer to the "Recertification" section of this handbook (page 6) for details about CE requirements to maintain CPHQ status after passing the examination.

### Verification of CPHQ Status

Information on the current certification status of an individual can be obtained at www.cphq.org. Employers who request verification of CPHQ status must provide the individual's name and CPHQ number to ensure correct identification in the CPHQ database. Annually, a listing of successful candidates will be published on the CPHQ website at www. cphq.org.

## If You Fail the Examination

If you do not pass the certification examination, you may reapply for subsequent examinations. You may test one time per 90-day period and the test can only be taken three times in 1 year. Repeat candidates must submit a new application and full examination fee. Names of candidates who do not pass the examination are confidential and are not revealed under any circumstances, except by legal compulsory process.

### Appeals

Because the performance of each question on the examination that is included in the final score has been pretested, there are no appeal procedures to challenge individual examination questions, answers, or a failing score.

Actions by the commission affecting eligibility of a candidate to take the examination may be appealed. Additionally,

appeals may be considered for alleged inappropriate examination administration procedures or environmental testing conditions severe enough to cause a major disruption of the examination process and which could have been avoided.

Appeals may be submitted by e-mail to info@cphq.org or in writing by mail to the attention of the HQCC chair at the address below:

HQCC Headquarters 8735 W. Higgins Road Suite 300 Chicago, IL 60631

Equivalency eligibility appeals must be received within 30 days of the initial HQCC action. Appeals for alleged inappropriate administration procedures or severe adverse environmental testing conditions must be received within 60 days of the release of examination results.

The HQCC Chair will respond within 30 days of receipt of the appeal. If this decision is adverse, the candidate may file a second-level appeal within 30 days. A three-member panel of HQCC will review the chair's decision and respond with a final decision within 45 days of receipt.

### Duplicate Score Report

You may purchase additional copies of your score report at a cost of \$25 per copy payable to AMP. Requests must be submitted to AMP, in writing, within 90 days after the examination. The request must include your name, CPHQ number, mailing address, date of examination, and authorization signature. Use the form in the back of this handbook to request a duplicate score report. Duplicate score reports will be mailed approximately 5 business days after receipt of the request.

## Verification of Scores

In computer-based testing, the computer accepts responses from a keyboard or mouse in digitized form. Computerbased testing eliminates problems that may have previously arisen with scanning paper-and-pencil answer sheets, because all responses are recorded by candidates during their examinations. However, verification of examination scores from electronic responses can be requested. For more information about the process and fee for this service, contact AMP at 888.519.9901 within 90 days after the examination.

## Preparation for the CPHQ Certification Examination

HQCC neither sponsors, endorses, nor financially benefits from any review courses or published materials for the CPHQ certification examination. Examination questions are written from a wide variety of publications and resources in the field. Some suggested preparation for the examination might include but should not be limited to the following resources:

- 1. <u>Q-Solutions: Essential Resources for the Healthcare</u> <u>Quality Professional, 3rd ed.</u> (NAHQ)
- 2. <u>The CPHQ Practice Exam.</u> This self-assessment can help identify areas of strength or improvement for the CPHQ examination.
- <u>CPHQ Review Course Online.</u> The presentation was recorded at a live CPHQ Review Course and contains four modules that follow the content outline, including two to three practice questions with answers to help you prepare.
- T<u>he Healthcare Quality Handbook: A Professional</u> <u>Resource and Study Guide.</u> Brown, Janet A. and Mellott, Susan (2015).

- Facilitation at a Glance: Your Pocket Guide to Facilitation. Bens, Ingrid. (2008).
- Preventing Medication Errors. Institute of Medicine. (2007).
- 7. The Six Sigma Way Team Fieldbook. Pande, Peter, Neuman, Robert, & Cavanagh, Roland. 2002.
- 8. Understanding Patient Safety. Wachter, Robert, 2008.
- Improving Health Care Using Toyota Lean Production Methods. Chalice, Robert. 2007.
- 10. The Quality Toolbox. Tague, Nancy, 2005.
- Lean Six Sigma Pocket Toolbook. George, Michael, Rowlans, David, Price, Mark & Maxey, John. 2005.
- 12. The Memory Jogger™ 2, 2nd ed. Brassard, Michael. www.goalqpc.com
- A Dash Through the Data! Using Data for Improvement: An Educational DVD on the Basics of Using Data for QI. Murray, Sandra K. www.nahq.org
- 14. Patient Safety-Achieving a New Standard for Care: Quality Chasm Series
- 15. The Team Handbook, 3rd ed. 2003
- 16. The Lean Enterprises Memory Jogger. Richard L. Macinnes
- Agency for Healthcare Research and Quality: www.ahrq. gov
- Institute for Healthcare Improvement: www.ihi.org/ Pages/default.aspx
- 19. Institute for Safe Medication Practices: www.ismp.org

## CPHQ EXAMINATION CONTENT OUTLINE

The content validity of the CPHQ examination is based on a practice analysis which surveyed healthcare quality professionals on the tasks they perform. Each question on the examination is linked directly to one of the tasks listed below. In other words, each question is designed to test whether the candidate possesses the knowledge necessary to perform the task or has the ability to apply it to a job situation.

Each of the tasks below was rated as significant to practice by healthcare quality professionals who responded to the survey. One rule used by the exam committee requires that a task be significant to practice in the major types and sizes of healthcare facilities, including those employed in managed care. Thus the examination content is valid for this segment of healthcare quality professionals and those employed in hospital, clinic, home care, behavioral and mental health, or other care settings.

The following is a list of tasks that forms the content outline of the CPHQ examination and to which the examination questions are linked.



Effective January 2015



### Certified Professional in Healthcare Quality<sup>®</sup> Examination Specifications<sup>1</sup>

### 1. Quality Leadership and Structure (20 Items)

#### A. Leadership

- 1. Support organizational commitment to quality
- 2. Align quality and safety activities with strategic goals
- 3. Engage stakeholders
- 4. Provide consultative support to the governing body and medical staff regarding their roles and responsibilities (e.g., credentialing, privileging, quality oversight)
- 5. Participate in the integration of environmental safety programs within the organization (e.g., air quality, infection control practices, building, hazardous waste)
- 6. Assist with survey or accreditation readiness
- 7. Evaluate and integrate external quality innovations (e.g., resources from IHI, WHO, AHRQ, NQF)
- 8. Promote population health and continuum of care (e.g., handoffs, transitions of care, episode of care, utilization)

#### B. Structure

- 1. Assist in developing organizational measures (e.g., balanced scorecards, dashboards)
- 2. Assist the organization in maintaining awareness of statutory and regulatory requirements (e.g., OSHA, HIPAA, PPACA)
- 3. Assist in selecting and using performance improvement approaches (e.g., PDCA, Six Sigma, Lean thinking) 4. Facilitate development of the quality structure (e.g., councils and committees)
- 5. Communicate the impact of health information management on quality (e.g., ICD10, coding, electronic health record, meaningful use)
- 6. Ensure effective grievance and complaint management
- 7. Facilitate selection of and preparation for quality recognition programs and accreditation and certification options (e.g., Magnet, Baldrige, TJC, DNV, ARF, ISO, NCQA)
- 8. Communicate the financial benefits of a quality program
- 9. Recognize quality initiatives impacting reimbursement (e.g., capitation, pay for performance)

### 2. Information Management (25 Items)

#### A. Design and Data Collection

- 1. Maintain confidentiality of performance/quality improvement records and reports
- 2. Apply sampling methodology for data collection
- 3. Coordinate data collection
- 4. Assess customer needs/expectations (e.g., surveys, focus groups, teams)
- 5. Participate in development of data definitions, goals, triggers, and thresholds
- 6. Identify or select measures (e.g., structure, process, outcome)
- 7. Assist in evaluating quality management information systems
- 8. Identify external data sources for comparison (e.g., benchmarking)
- 9. Validate data integrity



Effective January 2015



### Certified Professional in Healthcare Quality<sup>®</sup> Examination Specifications<sup>1</sup>

#### **B.** Measurement and Analysis

- 1. Use tools to display data or evaluate a process (e.g., fishbone, Pareto chart, run chart, scattergram, control chart)
- 2. Use statistics to describe data (e.g., mean, standard deviation)
- 3. Use statistical process controls (e.g., common and special cause variation, random variation, trend analysis)
- 4. Interpret data to support decision making
- 5. Compare data sources to establish benchmarks
- 6. Participate in external reporting (e.g., core measures, patient safety indicators)

### 3. Performance Measurement and Process Improvement (52 Items)

#### A. Planning

- 1. Assist with establishing priorities
- 2. Facilitate development of action plans or projects
- 3. Participate in selection of evidence-based practice guidelines
- 4. Identify opportunities for participating in collaboratives
- 5. Identify process champions

#### B. Implementation and Evaluation

- 1. Establish teams and roles
- 2. Participate in monitoring of project timelines and deliverables
- 3. Evaluate team effectiveness (e.g., dynamics, outcomes)
- 4. Participate in the process for evaluating compliance with internal and external requirements for:
- a. clinical practice (e.g., medication use, infection prevention)
- b. service quality
- c. documentation
- d. practitioner performance evaluation (i.e., peer review)
- 5. Perform or coordinate risk management activities (e.g., identification, analysis, prevention)

#### C. Education and Training

- 1. Design organizational performance/quality improvement training (e g., quality, patient safety)
- 2. Provide training on performance/quality improvement, program development, and evaluation concepts
- 3. Evaluate effectiveness of performance/quality improvement training
- 4. Develop/provide survey preparation training (e.g., accreditation, licensure, or equivalent)



Effective January 2015



### Certified Professional in Healthcare Quality<sup>®</sup> Examination Specifications<sup>1</sup>

#### **D.** Communication

- 1. Facilitate conversations with staff regarding quality issues
- 2. Compile and write performance/quality improvement reports
- 3. Disseminate performance/quality improvement information within the organization
- 4. Facilitate communication with accrediting and regulatory bodies
- 5. Lead and facilitate change (e.g., change theories, diffusion, spread)
- 6. Organize meeting materials (e.g., agendas, reports, minutes)

### 4. Patient Safety (28 Items)

#### A. Assessment and Planning

- 1. Assess the organization's patient safety culture
- 2. Determine how technology can enhance the patient safety program (e.g., computerized physician order entering (CPOE), barcode medication administration (BCMA), electronic medical record (EMR), abduction/elopement security systems, human factors engineering)

#### **B. Implementation and Evaluation**

- 1. Assist with implementation of patient safety activities
- 2. Facilitate the ongoing evaluation of patient safety activities
- 3. Participate in these patient safety activities:
- a. incident report review
- b. sentinel/unexpected event review
- c. root cause analysis
- d. failure mode and effects analysis (proactive risk assessment)
- e. patient safety goals review
- f. identification of reportable events for accreditation and regulatory bodies
- 4. Integrate patient safety concepts throughout the organization
- 5. Educate staff regarding patient safety issues

<sup>1</sup> Approximately 26% of the items will require recall on the part of the candidate, 57% will require application of knowledge, and 17% will require analysis. Each test form will include 15 unscored pretest items in addition to the 125 scored items.

## REQUEST FOR SPECIAL EXAMINATION ACCOMMODATIONS

If you have a disability covered by the Americans with Disabilities Act, please complete this form and the Documentation of Disability-Related Needs on the reverse side so your examination accommodations can be processed efficiently. The information you provide and any documentation regarding your disability and your need for examination accommodations will be treated with strict confidentiality.

### Candidate Information

Social Security Number			
Name (Last, First, Middle Initial, Former Name)			
Mailing Address			
City	State Zip/Postal Code		
Daytime Telephone Number			
Special Accommodations			
I request special accommodations for the	examination.		
Please provide (check all that apply):			
Reader	Reduced distraction environment		
Extended examination time (time and a half)	Other special accommodations are needed (pleas specify below)		
Comments:			
<b>PLEASE READ AND SIGN:</b> I give my permission for my diagn history as they relate to the requested accommodation.	osing professional to discuss with AMP staff my records and		
Signature	Date		
Return this form			
• by mail to AMP/CPHQ Exam Services, 18000 W. 105th Stre	eet, Olathe, KS 66061-7543		
• by fax to 913.895.4650.			

If you have questions, call the Examination Services Department at 913.895.4600.

## DOCUMENTATION OF DISABILITY-RELATED NEEDS

Please have this section completed by an appropriate professional (education professional, physician, psychologist, psychiatrist) to ensure that AMP is able to provide the required examination accommodations.

### Professional Documentation

I have known		since	/	/	in my capacity as a
Candida	te Name			Date	
Professional Title					
The candidate discussed with me the candidate's disability described below reverse side.				- 1	
Description of Disability:					
Signed			Title		
Printed Name					
Address					
Telephone Number					
Date	License Number (	if applicable)			
Return this form					
• by mail to AMP/CPHQ Exam Servi	ces, 18000 W. 105th S	treet, Olathe, KS	66061-75	43	
• by fax to 913.895.4650.					

If you have questions, call the Examination Services Department at 913.895.4600.

## REQUEST FOR DUPLICATE CPHQ EXAMINATION SCORE REPORT

**Directions:** You may use this form to ask AMP, the testing agency, to send you a duplicate copy of your score report. This request must be postmarked no later than 90 days after the examination administration. Proper fees and information must be included with the request. Please print or type all information in the form below. Be sure to provide all information and include the correct fee, or the request will be returned.

Fees: \$25 U.S. Dollars per copy. Please enclose a check or money order payable in U.S. Dollars to AMP. Do not send cash. Write your test identification number on the face of your payment.

Mail to: AMP/CPHQ Exam Services 18000 W. 105th Street	Amount enclosed: \$
Olathe, KS 66061-7543, USA	Examination Date:
Print your current name and address:	
Name	Candidate ID
Street	City
State/Prov Zip/Postal Code	Country
Daytime Telephone ()	Fax ()
E-Mail	
If the above information was different at the ti	ime you were tested, please write the original information below:
Name	Candidate ID or Social Security Number
Street	City
State/Prov Zip/Postal Code	Country
Daytime Telephone ()	Fax ()
E-Mail	
Examination Date	Test Site
I hereby request AMP to send a duplicate cop	y of my score report to the first address shown above.
Candidate's Signature	Date

## REQUEST TO CHANGE MAILING OR E-MAIL ADDRESS

All address and e-mail changes must be submitted in writing, either by mail or fax, including an authorization signature and candidate ID number.

You may use this form to request that HQCC enter a change of address, including e-mail address, into our database once you have registered for the examination. To protect your confidential record and ensure that no unauthorized person is able to alter your record, we require that all address changes be submitted in writing and include your authorizing signature.

HQCC will forward your address change to the testing agency AMP. If you have questions, please contact HQCC at 800.966.9392 or info@cphq.org.

Mail or fax your request to: HQCC Headquarters 8735 W. Higgins Road, Suite 300 Chicago, IL 60631 Fax: 847.375.6320

#### Print your NEW name and address (home address is recommended):

Name		Candidate I	D
Street		City	
State/Prov	Zip/Postal Code	Country	
Work Telephone (	)	Home Telephone ()	
E-Mail			
Print your OLD info	rmation as it appeared on	your application form:	
Name			(if different from above)
Street		City	
State/Prov	Zip/Postal Code	Country	
Work Telephone (	)	Home Telephone ()	
E-Mail			
Examination Date		Test Site	
I hereby authorize F	IQCC and AMP to change	e my address in the examination database as sho	own above.
Candidate's Signatu	re		Date
Healthcare Quality (	Certification Commission o	f the National Association for Healthcare Quality	
8735 W. Higgins Ro	ad		
Suite 300			
Chicago, IL 60631			
800.966.9392			
Fax 847.375.3620			
www.cphq.org			